Analogue Meters with Moving - Coil Movement 90° Scale

PQ 48 PQ 72

PQ 96 PQ 144

Data Sheet

DC Ammeters , Voltmeters - PQ



Application

The moving coil panel meters, PQ 48/72/96/144 housed in moulded polycarbonate cases are suitable for the measurement of DC currents and voltages.

These instruments offer several advantages in switchboards and Generating Set Panels. Number of meters can be mounted in a single Cut out (Mosaic mounting). Front glass, Bezel & Dial can be easily replaced.

Features

- Linear scale
- Glass filled polycarbonate housing (UL 94-V-0)
- Knife edge pointer.
- Easily replaceble glass and bezel.
- Easy installation with swivel screws.

Movement

Moving coil movement has pivots of very high hardness. Movement is suspended between spring loaded saphire jewels. Movement is properly shielded & critically damped by eddy currents induced in coil former.

Specifications

Mechanical Data

Case details Moulded square case suitable for mounting in Control / Switchgear panels, Machinery consoles. Case material Glass filled polycarbonate. flame retardant and drip proof as per UL 94 V-0.

Front facia Glass Colour of bazel Black Position of use Vertical Panel fixing Swivel screws

Mounting Stackable in a single cutout

Panel thickness ≤ 25 mm

Terminals

Voltmeters and Hexagon studs, M4 screws and ammeters <5A wire clamps E3 (DIN 46282)

Ammeters 35A Threaded studs M6 with nuts Ammeters >60A Threaded studs M8 with nuts

Electrical Data

Measured quantity DC voltage or current Overload capacity (acc. to IS: 1248 / IEC 51) Continuously 1.2 times rated voltage /current

Short duration: Voltmeters

2 times for 5 sec: 1 overload 2 times for 0.5 sec: 9 overloads 10 times for 5 sec: 1 overload Ammeters 10 times for 0.5 sec : 9 overloads

Enclosure code IP 52 case

IP 00 for terminals without back cover (IEC 529) IP 20 for terminals with back cover Insulation class Group A according to VDE 0110

PQ 48 PQ 72/96/144 660 V 1000V

Rated insulation voltage Proof voltage 2kV 3kV Installation 300V CAT III 600V CAT III catagory Insulation resistance > 50 Mohm at 500 V d.c.

*4 Accuracy class 2.5

*5 Not applicable for PQ 144

*6 Total lead resistance of 0.035 ohm is considered for mV ranges while calibration.

*7 Not applicable for PQ 48

Standard Measuring Ranges

D. C	. Current	D. C. Voltage				
Rated Value	Approx Voltage drop	Rated Value	Sensitivity (±10%)			
15uA *⁴*5	140 mV	15 mV ^{⁺₅}	3.33kohm/V			
25uA *4 *5	240 mV	25 mV ^⁵	3.33kohm/V			
40 uA [∙] ⁴	374 mV	40 mV	3.33kohm/V			
50 uA⁴	424 mV	50 mV	3.33kohm/V			
60 uA [*] ⁴	600 mV	60 mV	1 kohm/V			
100 uA	400 mV	75 mV	1 kohm/V			
150 uA	600 mV	100 mV	1 kohm/V			
250 uA	140 mV	150 mV	1 kohm/V			
400 uA	540 mV	250 mV	1 kohm/V			
500 uA	540 mV	400 mV	1 kohm/V			
600 uA	540 mV	600 mV	1 kohm/V			
1 mA	37 mV	1 V	1 kohm/V			
1.5 mA	196 mV	1.5 V	1 kohm/V			
2.5 mA	196 mV	2.5 V	1 kohm/V			
4 mA	196 mV	4 V	1 kohm/V			
5 mA	196 mV	6 V	1 kohm/V			
6 mA	196 mV	10 V	1 kohm/V			
10 mA	196 mV	15 V	1 kohm/V			
15 mA	11 mV	25 V	1 kohm/V			
20 mA	60 mV	30 V	1 kohm/V			
25 mA	60 mV	40 V	1 Kohm/V			
40 mA	60 mV	50 V	1 kohm/V			
60 mA	60 mV	60 V	1 kohm/V			
100 mA	60 mV	100 V	1 kohm/V			
150 mA	60 mV	150 V	1 kohm/V			
250 mA	60 mV	200 V	1 kohm/V			
400 mA	60 mV	250 V	1 kohm/V			
600 mA	60 mV	300 V	1 kohm/V			
1 A	60 mV	400 V	1 kohm/V			
1.5 A	60 mV	500 V	1 kohm/V			
2. 5 A	60 mV	600 V	1 kohm/V			
4 A	60 mV	1000 V	1 kohm/V			
5 A	60 mV	For use on				
6 A	72 mV	external				
10 A	60 mV	shunt				
15 A	60 mV	60 mV ^{*6}	1 kohm/V			
20 A	60 mV	75 mV ^{*6}	1 kohm/V			
25 A	60 mV	150 mV ¹⁶	1 kohm/V			
30 A	60 mV					
40 A	60 mV					
60 A	72 mV					
100 A ^{*7}	60 mV					
For use on						
transducer						
4-20 mA	60 mV					
1 20 11/1	OU III V					

Scale and Pointer

Pointer Knife - edge pointer Pointer deflection 0...90°

Scale characteristics linear Scale division Coarse - fine

PQ 72 Scale length PQ96 PQ 48 PQ144 41 mm 61 mm 97 mm 146 mm

Scale Interchangeability Interchangeable

Accuracy at Reference Conditions

1.5 according to IS: 1248 Accuracy class (IEC 51/ DIN EN 60051)

Reference conditions

Ambient temperature Position of use

23°C ± 2°C Nominal position ± 1° Rated value of measured quantity Input

Other conditions IS: 1248 (IEC 51/ DIN EN 60051)

Nominal range of use

0...50°C Ambient temperature Position of use Vertical + 5 External magnetic field At 0.4 kA/m

Environmental Conditions

Climatic suitability Climate category II as per IS: 1248 (climatic class 3 according to

VDE/VDI 3540) Operating temperature - 10... + 55° C Storage temperature - 25... + 65℃

Relative humidity < 75% annual average, non-condensing

Shock resistor 15g, 11ms

Vibration resistor 10-55-10 Hz / 0.15mm 1.5 g at about 50 Hz.

Applicable Standards

Nominal case and cutout dimensions for : IS 2419

indicating Electrical instruments **DIN 43700** Scale and pointer for electrical measuring:

instruments

IS 1248 DIN 43802

Connections and Terminal markings for

panel meters

IS 1248 **DIN 43807**

IS 1248

DIN 43701

DIN 43718

Terminal bolts / leads. DIN 46200/46282

Clamp straps for connections DIN 46282 Safety requirements and protective IS 9249

measures for Electrical indicating. instruments and their accessories. . DIN 40050/8-70. VDE 0110/ 11-72 VDE 0410/ 10-76 IEC 529, IEC 1010

Performance specifications for direct acting indicating analogue electrical measuring instruments & their accessories

Environmental condition IS 1248

IS: 9000, Part 5, 7, 8, VDE / VDI 3540

IEC 51/DIN EN 60051

Front frames for indicating measuring

instruments Principle dimensions

UL Combustibility Class UL 94 V-0 Technical conditions of delivery for DIN 43701

electrical instruments

Mechanical strength (Free fall test,

vibration test)

IS 1248 IS 9000

VDE 0411, part 1, Sec. 43/44, IEC 1010

Comply with following European directives: 89 / 336/ EEC (EMC directive),73/23/EEC(low voltage directive)& amendment 93/68/EEC, for **(€** marking.

Options

Case

Front facia Antiglare glass

Red, Yellow, Blue, White. Colour of bezel Red index pointer Front adjustable on site Position of use on request 0....180

Dial

Blank dial With initial and end values marked.

Numbering / Lettering. Special markings

Division dials Basic divisions without numbering.

Colour markings/bands Red or green

Others

Centre zero or off-set zero Zero position 4kohm/V for voltmeters 1...600V Increased sensitivity 10 kohm/V for Voltmeters 15..150V

Adjustment of Resistance Within ± 1% at 23°C

(Sensitivity)

Accessories

Safety Terminal protection

Full sized polycarbonate back cover to provide protection against accidental contact (hand and fingers) acc.to IS 9249, VDE 0410.

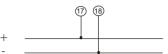
Safety Precautions

- · Instruments with damaged bezels or window glasses must be disconnected from mains.
- · Adequate safety clearance must be maintained to control panel fasteners and to sheet metal housing, if non-insulated connector wires are used.

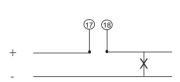
- · The back cover must be snapped into place after the connector wires have been clamped for protection against accidental contact
- Scales should be replaced under Voltage- free conditions.
- · Bezels and window glasses should be replaced under Voltage free conditions.

Connections

DC voltage



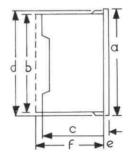
DC current

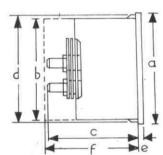


Dimensions

For Voltmeter & Ammeter < 6A

For Ammeter 6 - 100 A





Dimen		S	PQ 48	PG	72	P	Q 96	Р	Q 144
Bezel	а		48		72		96		144
Case	b		43.5		66		90		136
Depth	C*		53		53		53		53
	d		44.5		67.5		91.5		137.5
	е		5.5		5.5		5.5		5.5
Cutout	size		45 ^{+0.6}		68 ^{+0.7}		92+0.8		138 ⁺¹
weight(Approx) 0.13kg 0.18kg 0.22kg 0.43kg									
Depth v	vith ver f*	k	64		64		64		64

C = 68mm. for I= 6 to 60 A for I> 60 A С = 78mm, 70mm. for I= 6 to 60 A 75mm, for PQ 48, I >6A

Ordering Information

Type PQ	Moving-coil panel meter
Front dimension 48 72 96 144	48mm x 48 mm 72 mm x 72 mm 96 mm x 96 mm 144 mm x 144 mm
Measuring ranges	refer to table inside
Front facia	Normal glass ¹ Antiglare glass ³
Colour of bezel	Black *1 Red,Blue,Yellow,White *3
Position of use	Vertical *1 on request 0180 0+3
Terminal protection	Full sized polycarbonate back cover
Zero position	Centre ^{*1} , Off-set zero *3
Increased sensitivity	4 kohm/V for voltmeters 1600 V ^{*3} 10 kohm /V for voltmeters 15150 V ^{*3}
Adjustment Resistance (Sensitivity)	Within ± 1 % at 23 °C⁺³
Dial	Standard scale same as measuring range ¹ , Blank dial with division ¹³ Additional lettering on request ¹³ Additional numbering on request ¹³ Coloured marking red or green ¹³ Coloured sector red or green ¹³
Logo	RISHABH *1, for Indian Sales C.G.*1, for export through Crompton Greaves. I.D. Others*3

^{*1} standard

Ordering example

PQ 72 measuring range 0 ... 20 mA, dial with 0...100 $^{\circ}$ C, red mark at 37 $^{\circ}$ C.

Specifications are subject to change without notice (11/11)





^{*3} Please clearly add the desired specifications while ordering